

2016 PRODUCT CATALOG



Series 11 Page 04



Series 15 **Page 28** 

Ammara Designs is recognized throughout North America as the designer and manufacturer of a high quality and elegant range of stylish bathroom solutions. Equally as important is a commitment to customer service that is unparalleled and backed by a lifetime warranty. When placing Ammara Designs fixtures in your home, you can be assured that these products will stand the test of time.

# CONTENTS



Series 14 Page 16



Series 17 Page 44



Discover traditional style and modern functionality with the Series 11 full suite of bathroom fixtures. Create a unique experience in your bath with complementary faucets, shower trim and bath filler options. Available in four different finishes, turn your design dreams into reality

# Thoughtful design. Warm feel.

# PRODUCT DESCRIPTION

# SERIES 11

**Roman Tub Faucet** Product #: 11-02-T



### AVAILABLE FINISHES:

- Polished Chrome (11-02-T-PC)
- Polished Nickel (11-02-T-PN)
- Satin Nickel (11-02-T-SN )
- Bronze (11-02-T-BZ) •

# Roman Tub Faucet with Hand Shower



# AVAILABLE FINISHES:

- Polished Chrome (11-03-T-PC)
- Polished Nickel (11-03-T-PN)
- Satin Nickel (11-03-T-SN) •
- •

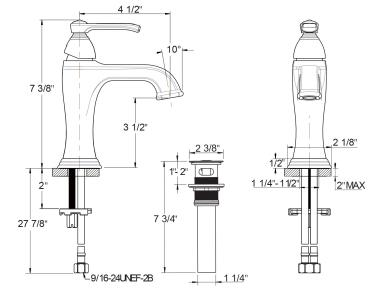
This trim set requires valve: **DT-R-RGH** 

This trim set requires valve: DTHS-R-RGH

- Bronze (11-03-T-BZ)

# Single-lever Lavatory Faucet Product #: 11-01





## AVAILABLE FINISHES:

- Polished Chrome (11-01-PC) •
- Polished Nickel (11-01-PN) •
- Satin Nickel (11-01-SN ) •
- Bronze (11-01-BZ)

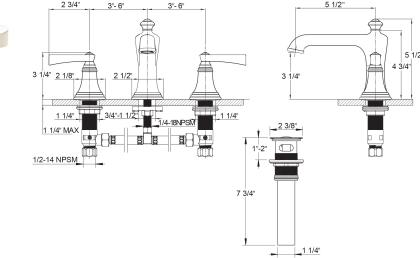
## COVER PLATE:

- Polished Chrome (9Q1169CP-PC)
- Polished Nickel (9Q1169RN-PN)
- Satin Nickel (9Q1169AP-N ) • Bronze (9Q1169F0-BZ)



Widespread Lavatory Faucet Product #: 11-08

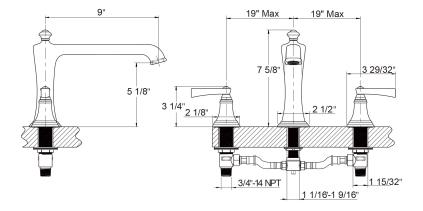


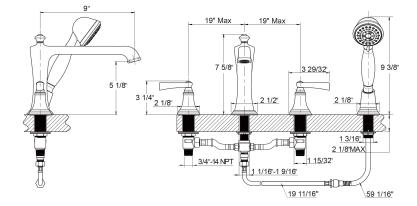


- Polished Chrome (11-08-PC) •
- Polished Nickel (11-08-PN) •
- Satin Nickel (11-08-SN ) .
- Bronze (11-08-BZ) •









Product #: 11-16-T

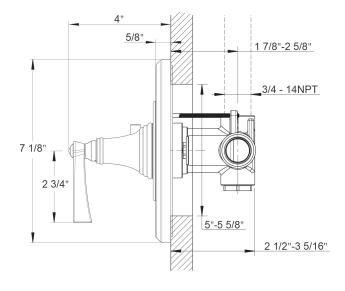
Thermostatic Valve Trim

# PRODUCT DESCRIPTION

# SERIES 11

Dual Control Thermostatic with Diverter and Volume Control Valve Trim Product #: 11-20-T





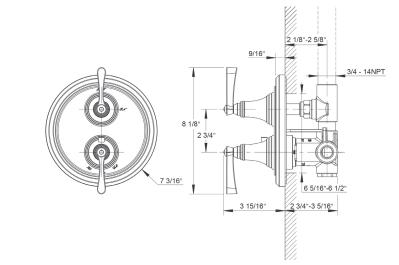


### AVAILABLE FINISHES:

- Polished Chrome (11-16-T-PC) .
- Polished Nickel (11-16-T-PN) •
- Satin Nickel (11-16-T-SN) •
- Bronze (11-16-T-BZ) .

Dual Control Thermostatic with Volume Control Valve Trim Product #: 11-19-T





AVAILABLE FINISHES:

- Polished Chrome (11-20-T-PC)
- Polished Nickel (11-20-T-PN) Satin Nickel (11-20-T-SN) •
- .
- Bronze (11-20-T-BZ)

# Volume Control & Diverter Trim Product #: 11-17-T



### AVAILABLE FINISHES:

- Polished Chrome (11-17-T-PC) •
- Polished Nickel (11-17-T-PN) •
- Satin Nickel (11-17-T-SN ) •

This trim set requires valve: VC-RGH, DIV-RGH, or 3DV-RGH

Bronze (11-17-T-BZ) •

TH2-RGH

AVAILABLE FINISHES:

.

•

.

•

Polished Chrome (11-19-T-PC)

Polished Nickel (11-19-T-PN)

Satin Nickel (11-19-T-SN )

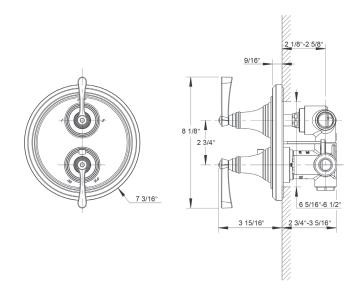
Bronze (11-19-T-BZ)

This trim set requires valve:

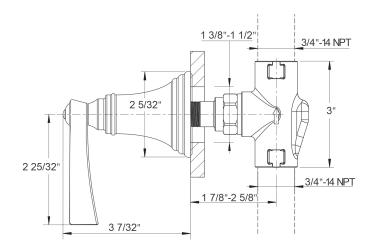
TH1-RGH

This trim set requires valve:

TH-RGH



This trim set requires valve:



# Pressure Balance Tub and Shower Trim Product #: 11-14-T







10 3/4 7/8"-21/8" 9 5/8 1/2" NPT 4 3/ 5/8" <u>5 1/2 "-5 7</u>/8" \_ 1/2" NPT 2 3/16 7 1/8 " 2 3/4 ÷. 7/8"-17/8" 2 1/2 1/2"NPT 2"NPT 2 3/16"-3 3/16" (5-3'16" with extensions) 7 1/8 7 3/4 "

PRODUCT DESCRIPTION

AVAILABLE FINISHES:

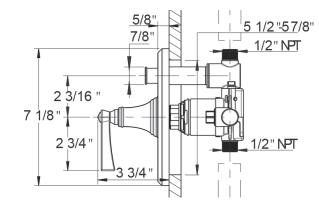
- Polished Chrome (11-14-T-PC) •
- Polished Nickel (11-14-T-PN) •
- .

This trim set requires valve: PBTS-RGH

- Satin Nickel (11-14-T-SN )
- Bronze (11-14-T-BZ)

Pressure Balance Tub and Shower Trim Plate and Handle Product #: 11-14P-T





# SERIES 11

Pressure Balance Shower Trim Product #: 11-15-T





AVAILABLE FINISHES:

PBS-RGH

- Polished Chrome (11-15-T-PC)
- Polished Nickel (11-15-T-PN)
- Satin Nickel (11-15-T-SN ) Bronze (11-15-T-BZ) •

Pressure Balance Shower Trim Plate and Handle Product #: 11-15P-T



AVAILABLE FINISHES:

- Polished Chrome (11-14P-T-PC) •
- Polished Nickel (11-14P-T-PN) •
- Satin Nickel (11-14P-T-SN) .
- Bronze (11-14P-T-BZ) •

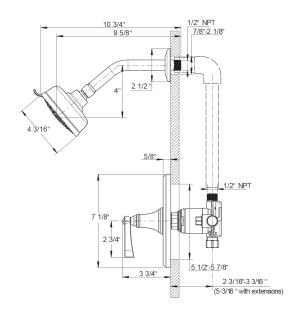
This trim set requires valve: PBTS-RGH

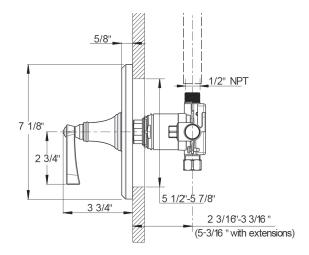
# AVAILABLE FINISHES:

- Polished Chrome (11-15P-T-PC)
- Polished Nickel (11-15P-T-PN) •
- Satin Nickel (1!-15P-T-SN) .
- Bronze (11-15P-T-BZ) •

This trim set requires valve: PBS-RGH

This trim set requires valve:





Shower Head

Product #: 11-21

# PRODUCT DESCRIPTION

# SERIES 11

AVAILABLE FINISHES:

Polished Chrome (11-04-PC)
Polished Nickel (11-04-PN)

• Satin Nickel (11-04-SN )

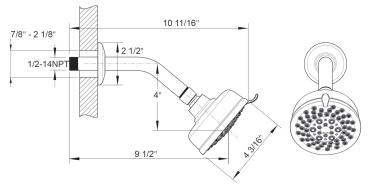
• Bronze (11-04-BZ)

Double Robe Hook

Product #: 11-51

Dual Supply Floor Tub Filer Product #: 11-04



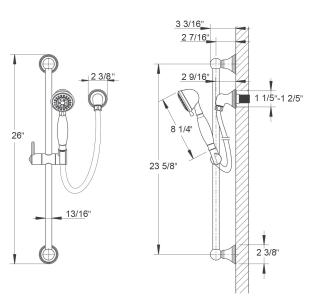


### AVAILABLE FINISHES:

- Polished Chrome (11-21-PC)
- Polished Nickel (11-21-PN)
- Satin Nickel (11-21-SN )
- Bronze (11-21-BZ)

# Slide Bar with Hand Shower





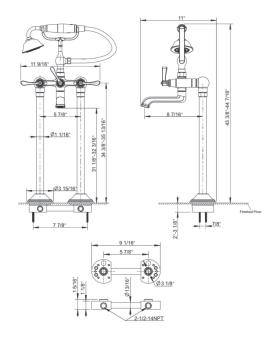


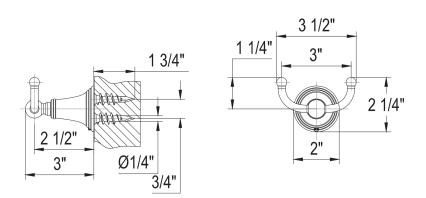
AVAILABLE FINISHES:

- Polished Chrome (11-51-PC)
- Polished Nickel (11-51-PN)
- Satin Nickel (11-51-SN )
- Bronze (11-51-BZ)

- Polished Chrome (11-31-PC)
- Polished Nickel (11-31-PN)
- Satin Nickel (11-31-SN)
- Bronze (11-31-BZ)







Product #: 11-58

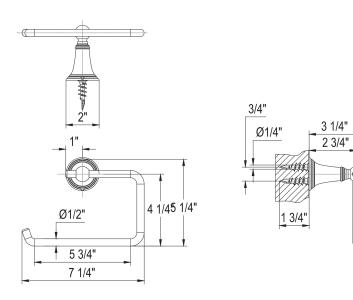
Paper holder / Towel Ring

PRODUCT DESCRIPTION

# SERIES 11

# 24in Towel Slide Bar with Handshower Product #: 11-66



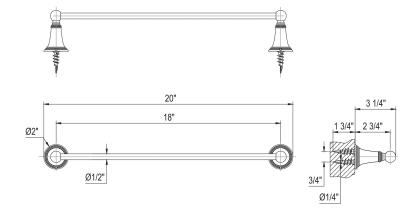


### AVAILABLE FINISHES:

- Polished Chrome (11-58-PC) •
- Polished Nickel (11-58-PN)
- Satin Nickel (11-58-SN )
- Bronze (11-58-BZ)

# 18 in Towel Slide Bar with Handshower Product #: 11-65







AVAILABLE FINISHES:

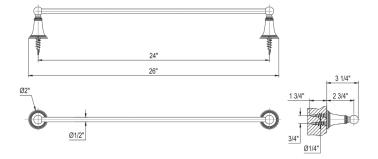
- Polished Chrome (11-66-PC)
- Polished Nickel (11-66-PN) • Satin Nickel (11-66-SN )
- Bronze (11-66-BZ)


30in Towel Slide Bar with Handshower Product #: 11-67



- Polished Chrome (11-67-PC)
- Polished Nickel (11-67-PN)
- Satin Nickel (11-67-SN ) •
- Bronze (11-67-BZ)

- AVAILABLE FINISHES:
- Polished Chrome (11-65-PC) •
- Polished Nickel (11-65-PN) Satin Nickel (11-65-SN ) •
- •
- Bronze (11-65-BZ) •







# A beautiful combination of contemporary lines and organic forms

Series 14 fixtures are a bold statement in transitional design. Carry thoughtful details and amazing functionality from the lavatory, to the bath tub, to the shower with these complementary items. Brass construction and high quality components make it a perfect choice for both style and function.

Product #: 14-01

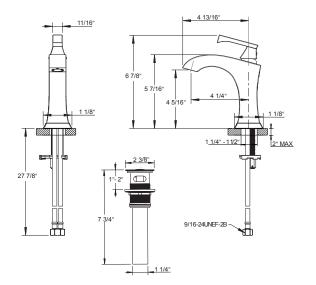
Single-lever Lavatory Faucet

# PRODUCT DESCRIPTION

# SERIES 14

**Roman Tub Faucet** Product #: 14-02-T



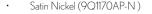




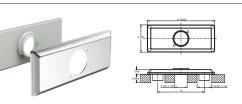
### AVAILABLE FINISHES:

- Polished Chrome (14-01-PC) •
- Polished Nickel (14-01-PN) •
- Satin Nickel (14-01-SN ) •
- Bronze (14-01-BZ) •
- Polished Chrome (9Q1170CP-PC) Polished Nickel (9Q1170RN-PN)
  Satin Nickel (9Q1170AP-N )

COVER PLATE:



• Bronze (9Q1170F0-BZ)



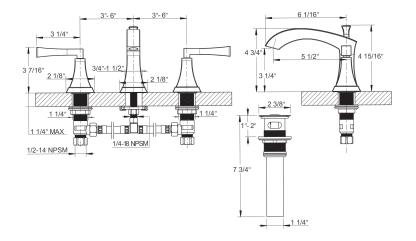
### AVAILABLE FINISHES:

- Polished Chrome (14-02-T-PC)
- Polished Nickel (14-02-T-PN)
- Satin Nickel (14-02-T-SN )
- Bronze (14-02-T-BZ) .

# Roman Tub Faucet with Handshower Product #: 14-03-T

# Widespread Lavatory Faucet Product #: 14-08







# AVAILABLE FINISHES:

- Polished Chrome (14-03-T-PC)
- Polished Nickel (14-03-T-PN)
- Satin Nickel (14-03-T-SN ) •
- •

DTHS-R-RGH

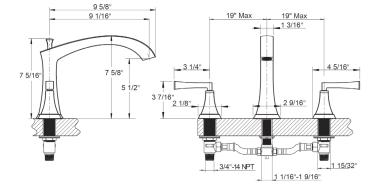
- - Bronze (14-03-T-BZ)

This trim set requires valve:

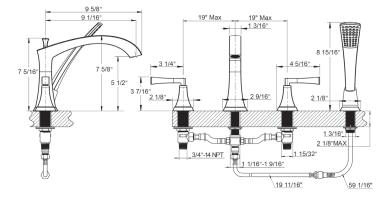
Polished Chrome (14-08-PC) •

AVAILABLE FINISHES:

- Polished Nickel (14-08-PN) •
- Satin Nickel (14-08-SN ) .
- Bronze (14-08-BZ) •



This trim set requires valve: **DT-R-RGH** 



Product #: 14-16-T

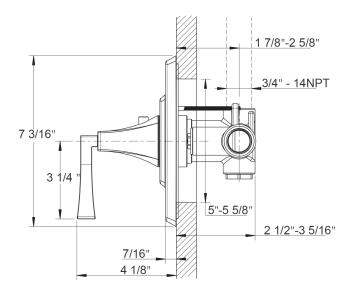
Thermostatic Valve Trim

# PRODUCT DESCRIPTION

# SERIES 14

Dual Control Thermostatic with Diverter and Volume Control Valve Trim Product #: 14-20-T





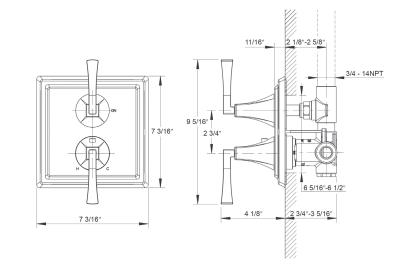


### AVAILABLE FINISHES:

- Polished Chrome (14-16-T-PC) .
- Polished Nickel (14-16-T-PN) •
- Satin Nickel (14-16-T-SN) •
- Bronze (14-16-T-BZ)

Dual Control Thermostatic with Volume Control Valve Trim Product #: 14-19-T





### AVAILABLE FINISHES:

- Polished Chrome (14-20-T-PC)
- Polished Nickel (14-20-T-PN)
- Satin Nickel (14-20-T-SN )
- Bronze (14-20-T-BZ)

# Volume Control & Diverter Trim Product #: 14-17-T



# AVAILABLE FINISHES:

- Polished Chrome (14-17-T-PC)
- Polished Nickel (14-17-T-PN) •
- Satin Nickel (14-17-T-SN ) •
- Bronze (14-17-T-BZ) •

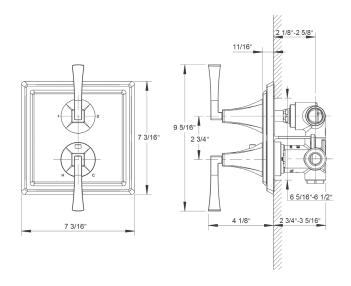
This trim set requires valve: VC-RGH, DIV-RGH, or 3DV-RGH

- AVAILABLE FINISHES:
- Polished Chrome (14-19-T-PC) •
- Polished Nickel (14-19-T-PN) •
- Satin Nickel (14-19-T-SN ) .
- Bronze (14-19-T-BZ) •

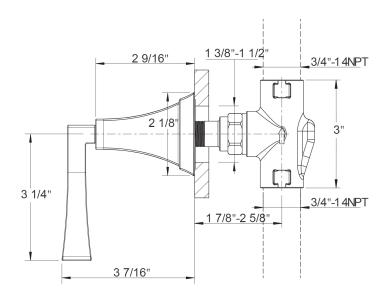
This trim set requires valve: TH1-RGH

This trim set requires valve:

TH-RGH



This trim set requires valve: TH2-RGH



Product #: 14-14-T

Pressure Balance Tub and Shower Trim

# PRODUCT DESCRIPTION

# SERIES 14

# Pressure Balance Shower Trim Product #: 14-15-T





### AVAILABLE FINISHES:

- Polished Chrome (14-15-T-PC)
- Polished Nickel (14-15-T-PN)
  - Satin Nickel (14-15-T-SN )
- •

# Pressure Balance Shower Trim Plate and Handle Product #: 14-15P-T

- .
- Bronze (14-15-T-BZ)



# 5 1/2"-5 7/8" 1/2" NPT 2 3/16" 7 3⁄16" 31 2 1/8 1/2" NPT T 7/16" 3 7/8" 7/8"-1 7/8"



# AVAILABLE FINISHES:

- Polished Chrome (14-15P-T-PC)
- Polished Nickel (14-15P-T-PN) •
- Satin Nickel (14-15P-T-SN) .
- •

This trim set requires valve: PBS-RGH

This trim set requires valve:

PBS-RGH

- Bronze (14-15P-T-BZ)

AVAILABLE FINISHES:

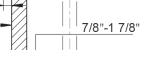
•

PBTS-RGH

### Polished Chrome (14-14P-T-PC) •

- Polished Nickel (14-14P-T-PN)
- Satin Nickel (14-14P-T-SN) .
- Bronze (14-14P-T-BZ) •

This trim set requires valve:





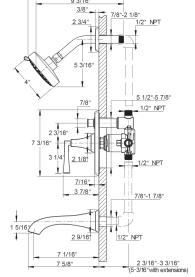
This trim set requires valve:

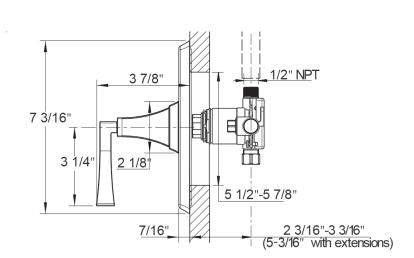
- Polished Chrome (14-14-T-PC)
- Polished Nickel (14-14-T-PN) •
- Satin Nickel (14-14-T-SN ) .

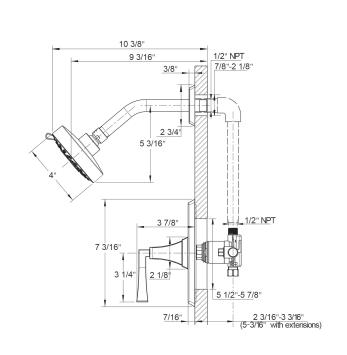
•

. Bronze (14-14-T-BZ) PBTS-RGH

Pressure Balance Tub and Shower Trim Plate and Handle Product #: 14-14P-T







PRODUCT DESCRIPTION

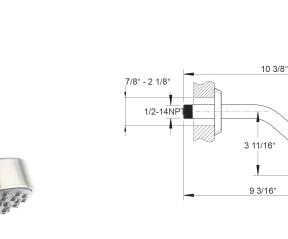
# Shower Head Product #: 14-21

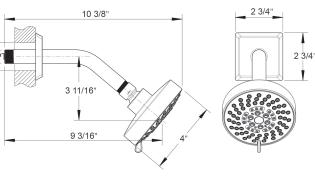
# PRODUCT DESCRIPTION

# SERIES 14 Single Supply Floor Tub Filler

I

Product #: 14-05



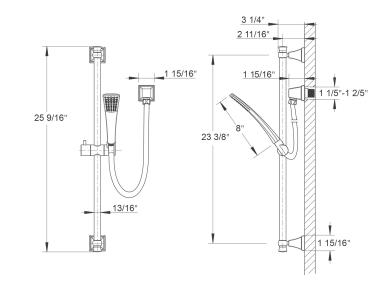


### AVAILABLE FINISHES:

- Polished Chrome (14-21-PC)

# Slide Bar with Hand Shower







### AVAILABLE FINISHES:

- Polished Chrome (14-51-PC)
- Polished Nickel (14-51-PN)
- Satin Nickel (14-51-SN )
- Bronze (14-51-BZ)

- Polished Nickel (14-21-PN) •
- Satin Nickel (14-21-SN) •
- Bronze (14-21-BZ) .

AVAILABLE FINISHES:

.

•

. • Polished Chrome (14-31-PC)

Polished Nickel (14-31-PN)

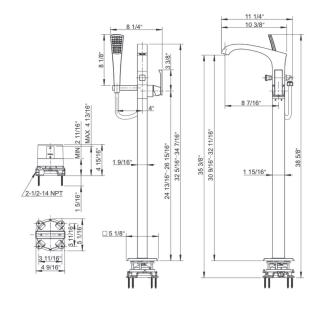
Satin Nickel (14-31-SN )

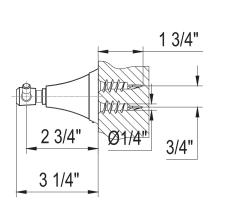
Bronze (14-31-BZ)

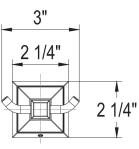
# Double Robe Hook Product #: 14-51



- Polished Nickel (14-05-PN) Satin Nickel (14-05-SN)
- Bronze (14-05-BZ) •







Product #: 14-58

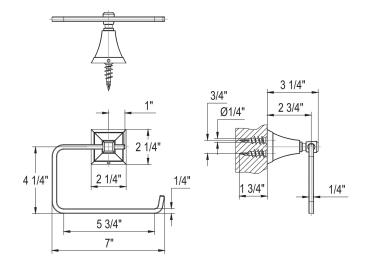
Paper holder / Towel Ring

# PRODUCT DESCRIPTION

# SERIES 14

# 24in Towel Slide Bar with Handshower Product #: 14-66







### AVAILABLE FINISHES:

- Polished Chrome (14-58-T-PC) Polished Nickel (14-58-T-PN) .
- •
- Satin Nickel (14-58-T-SN )
- Bronze (14-58-T-BZ)

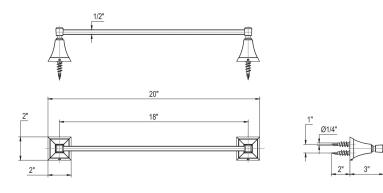
18" Towel Bar Product #: 14-65



- Polished Chrome (14-66-PC)
- Polished Nickel (14-66-PN) • Satin Nickel (14-66-SN )
- Bronze (14-66-BZ)

30in Towel Slide Bar with Handshower Product #: 14-67



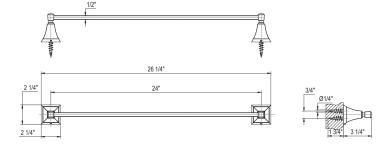



# N

### AVAILABLE FINISHES:

- Polished Chrome (14-67-PC)
- Polished Nickel (14-67-PN)
- Satin Nickel (14-67-SN ) .
- Bronze (14-67-BZ) •

- . Polished Chrome (14-65-PC)
- Polished Nickel (14-65-PN) .
- Satin Nickel (14-65-SN) •
- Bronze (14-65-BZ) •







# Clean lines and a fluid design that make a distinctive statement

Ammara's new Series 15 makes you feel like you are walking the Champs de Elysee among fashionable Parisians in the 1930s. Influenced by the art moderne movement that streamlined the sleek look of Art Deco, the Series 15 offers clean lines and a fluid design that make a distinctive statement.

# SERIES 15

Lavatory Faucet

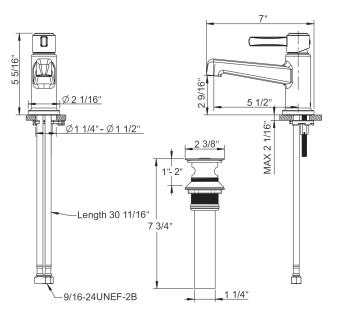
Product #: 15-01

# PRODUCT DESCRIPTION

# SERIES 15

# Roman Tub Faucet with Handshower Product #: 15-03-T



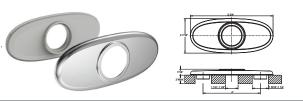




### AVAILABLE FINISHES:

### COVER PLATE: •

- Polished Chrome (15-01-PC) • Polished Nickel (15-01-PN)
- Satin Nickel (15-01-SN ) .
- Polished Chrome (9Q1168CP-PC)
  - Polished Nickel (9Q1168RN-PN)
    Satin Nickel (9Q1168AP-N )
  - Bronze (9Q1168F0-BZ)



### AVAILABLE FINISHES:

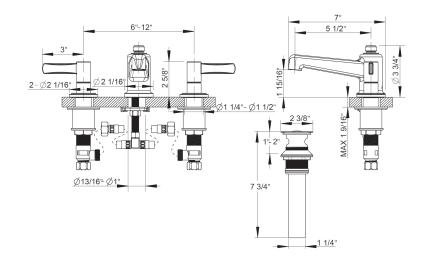
- Polished Chrome (15-03-T-PC)
- Polished Nickel (15-03-T-PN)
- Satin Nickel (15-03-T-SN )

DTHS-S-RGH

# Thermostatic Valve Trim Product #: 15-16-T

# Widespread Lavatory Faucet Product #: 15-08







# AVAILABLE FINISHES:

- Polished Chrome (15-16-T-PC)
- Polished Nickel (15-16-T-PN)
- Satin Nickel (15-16-T-SN )

This trim set requires valve: TH-RGH

30 - AMMARA DESIGNS

•

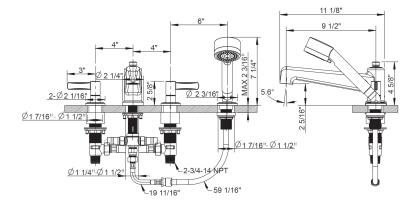
.

AVAILABLE FINISHES:

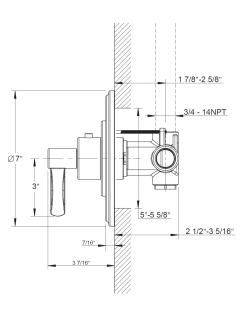
• Polished Chrome (15-08-PC)

Satin Nickel (15-08-SN)

Polished Nickel (15-08-PN)



This trim set requires valve:



Product #: 15-19-T

# PRODUCT DESCRIPTION

# SERIES 15

AVAILABLE FINISHES:

.

• Polished Chrome (15-17-T-PC)

Polished Nickel (15-17-T-PN)

Product #: 15-14-T

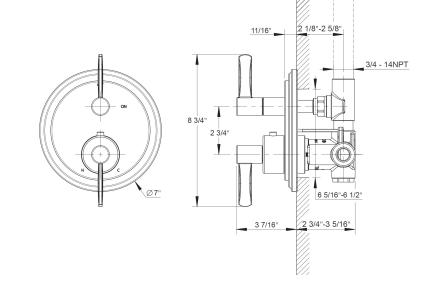
Satin Nickel (15-17-T-SN )

Pressure Balance Tub and Shower Trim

Volume Control & Diverter Trim Product #: 15-17-T



Dual Control Thermostatic with Volume Control Valve Trim





### AVAILABLE FINISHES:

Polished Chrome (15-19-T-PC) .

- Polished Nickel (15-19-T-PN) •
- Satin Nickel (15-19-T-SN ) .

This trim set requires valve: TH1-RGH

Dual Control Thermostatic with Diverter and Volume Control Valve Trim Product #: 15-20-T



2 1/8"-2 5/8" 11/16" 8 3/4" 2 3/4" 6 5/16"-6 1/2" 3 7/16" 2 3/4"-3 5/16"

## AVAILABLE FINISHES:

- Polished Chrome (15-20-T-PC) .
- Polished Nickel (15-20-T-PN) •
- . Satin Nickel (15-20-T-SN)

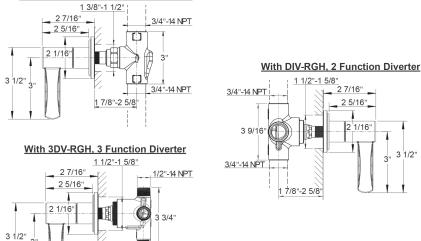
This trim set requires valve: TH2-RGH

### AVAILABLE FINISHES: .

- Polished Chrome (15-14-T-PC) •
- Polished Nickel (15-14-T-PN) Satin Nickel (15-14-T-SN ) .

This trim set requires valve: PBTS-RGH

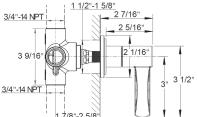
32 - AMMARA DESIGNS



1/2"-14 NPT

2 1/8"-2 15/16"

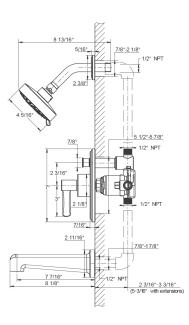
## With VC-RGH Valves, Volume Control



This trim set requires valve:

VC-RGH, DIV-RGH,

or 3DV-RGH

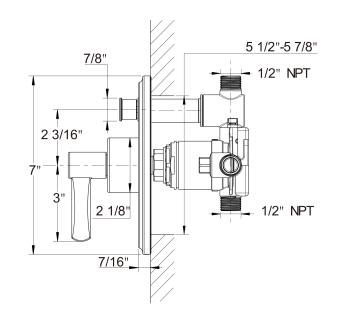


# PRODUCT DESCRIPTION

# SERIES 15

# Pressure Balance Tub and Shower Trim Plate and Handle Product #: 15-14P-T





# Pressure Balance Shower Trim Plate and Handle Product #: 15-15P-T



### AVAILABLE FINISHES:

- •
- Polished Chrome (15-14P-T-PC) Polished Nickel (15-14P-T-PN) •
- Satin Nickel (15-14P-T-SN ) •

# Pressure Balance Shower Trim Product #: 15-15-T



# 7/8"-2 1/8" 1/2" NPT 5 1/2"-5 7/8" 7/16" 2 3/16"-3 3/16" (5-3/16" with supplied extensions)

# AVAILABLE FINISHES:

- Polished Chrome (15-15P-T-PC)
  Polished Nickel (15-15P-T-PN)
- Satin Nickel (15-15P-T-SN)

# Shower Head Product #: 15-21



This trim set requires valve: **PBS-RGH** 

### AVAILABLE FINISHES:

- Polished Nickel (15-21-PN) •
- Satin Nickel (15-21-SN )

### Polished Chrome (15-15-T-PC) .

- Polished Nickel (15-15-T-PN) •
- Satin Nickel (15-15-T-SN ) •

AVAILABLE FINISHES:

This trim set requires valve:

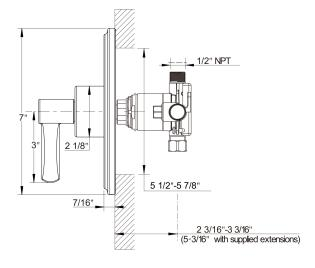
This trim set requires valve: **PBTS-RGH** 

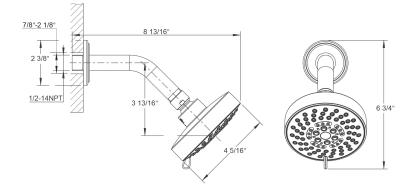
PBS-RGH

# • Polished Chrome (15-21-PC)

.

34 - AMMARA DESIGNS





Product #: 15-31

Slide Bar with Hand Shower

F

# SERIES 15

Slide Bar Product #: 15-32

# E A.

### AVAILABLE FINISHES:

- Polished Chrome (15-32-PC)
  Polished Nickel (15-32-PN)
  Satin Nickel (15-32-SN )

# Wall Outlet Product #: 15-33

## AVAILABLE FINISHES:

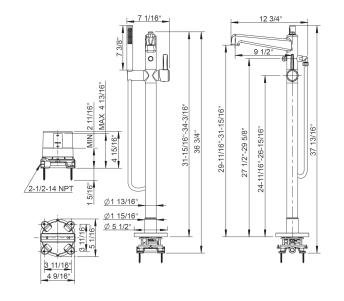
- Polished Chrome (15-33-PC)
- Polished Nickel (15-33-PN)
- Satin Nickel (15-33-SN)

### AVAILABLE FINISHES:

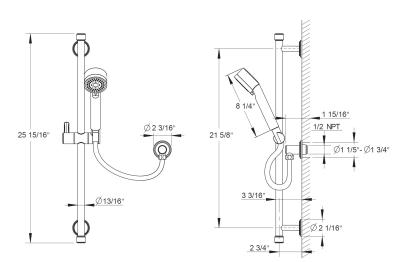
- •
- Polished Chrome (15-31-PC) Polished Nickel (15-31-PN) •
- Satin Nickel (15-31-SN )

# Hand Shower Product #: 15-34



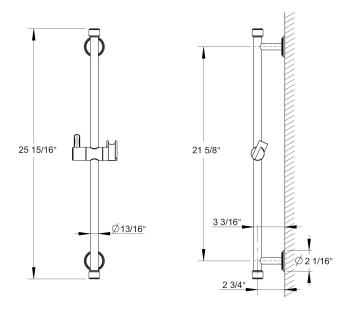


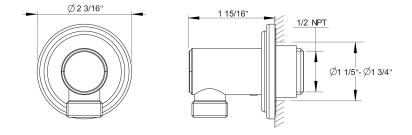
- Polished Chrome (15-34-PC)
- Polished Nickel (15-34-PN) •
- Satin Nickel (15-34-SN ) •











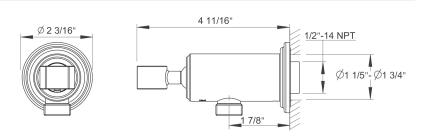
# Wall Bracket with Outlet Product #: 15-35

PRODUCT DESCRIPTION

# SERIES 15

Single Supply Floor Tub Filler Product #: 15-05







### AVAILABLE FINISHES:

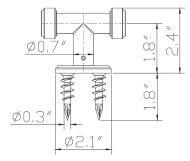
- Polished Chrome (15-35-PC)
- Polished Nickel (15-35-PN)
- Satin Nickel (15-35-SN )

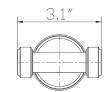
# Double Robe Hook Product #: 15-51



# AVAILABLE FINISHES:

- Polished Chrome (15-51-PC)
- Polished Nickel (15-51-PN)
- Satin Nickel (15-51-SN )





# Towel Ring

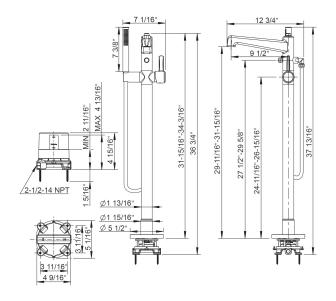
AVAILABLE FINISHES:

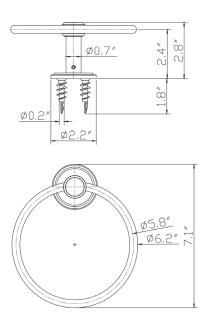
Polished Chrome (15-05-PC)
 Polished Nickel (15-05-PN)
 Satin Nickel (15-05-SN )

# Product #:15-55



- Polished Chrome (15-55-PC)
- Polished Nickel (15-55-PN)
- Satin Nickel (15-55-SN )





Paper Holder

Product #: 15-59

# PRODUCT DESCRIPTION

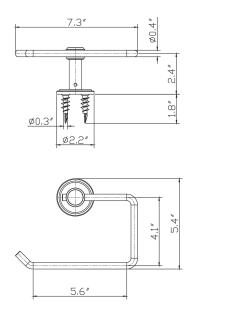
2.8″ L 0.3″

<1111

# SERIES 15

24" Towel Bar Product #: 15-66







### AVAILABLE FINISHES:

- Polished Chrome (15-66-PC)
- Polished Nickel (15-66-PN)
  Satin Nickel (15-66-SN )

# 30" Towel Bar Product #: 15-67



### AVAILABLE FINISHES:

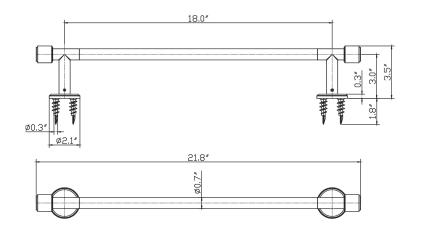
- Polished Chrome (15-67-PC)
  Polished Nickel (15-67-PN)
  Satin Nickel (15-67-SN )

### AVAILABLE FINISHES:

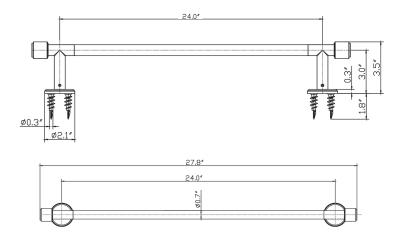
- Polished Chrome (15-59-PC)
  Polished Nickel (15-59-PN)
  Satin Nickel (15-59-SN)

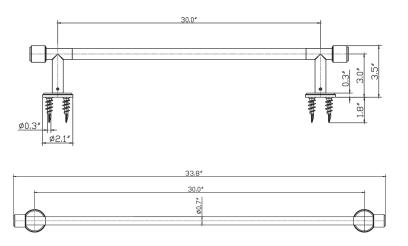
# 18" Towel Bar Product #: 15-65





- Polished Chrome (15-65-PC)
  Polished Nickel (15-65-PN)
  Satin Nickel (15-65-SN )







If modern elegance is your aesthetic, you will fall in love with this collection of contemporary fixtures. Create a look all your own in a master or secondary bath. Choose one of four available finishes to truly put your mark on the final look.

# Simple, clean and modern elegance to fall in love with

Product #: 17-01

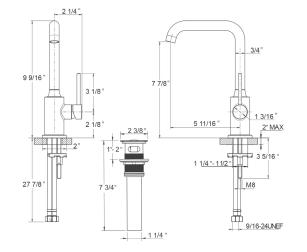
Single-lever Lavatory Faucet

# PRODUCT DESCRIPTION

# SERIES 17

**Roman Tub Faucet** Product #: 17-02-T





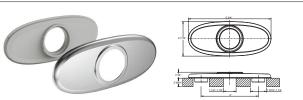


### AVAILABLE FINISHES:

- Polished Chrome (17-01-PC) •
- Polished Nickel (17-01-PN) •
- Satin Nickel (17-01-SN ) •
- Bronze (17-01-BZ) •

### COVER PLATE:

- Polished Chrome (9Q1168CP-PC)
- Polished Nickel (9Q1168RN-PN)
- Satin Nickel (9Q1168AP-N ) • Bronze (9Q1168F0-BZ)



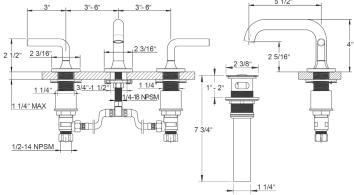


- Polished Chrome (17-02-T-PC) •
- Polished Nickel (17-02-T-PN) •
- Satin Nickel (17-02-T-SN) •
- Bronze (17-02-T-BZ) •

Roman Tub Faucet with Hand Shower Product #: 17-03-T

# Widespread Lavatory Faucet Product #: 17-08







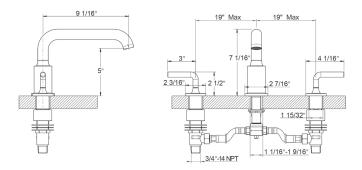
### AVAILABLE FINISHES:

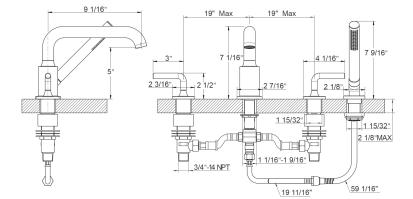
- Polished Chrome (17-03-T-PC)
- Polished Nickel (17-03-T-PN)
- Satin Nickel (17-03-T-SN )
- Bronze (17-03-T-BZ)

This trim set requires valve: DTHS-S-RGH

This trim set requires valve: **DT-S-RGH** 

- AVAILABLE FINISHES:
- Polished Chrome (17-08-PC) •
- Polished Nickel (17-08-T-PN) •
- Satin Nickel (17-08-SN )
- Bronze (17-08-BZ) •



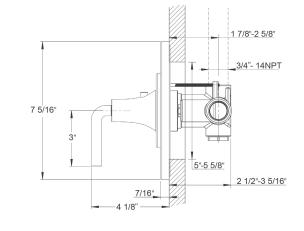


# Thermostatic Valve Trim Product #: 17-16-T

# PRODUCT DESCRIPTION

# SERIES 17 Dual Control Thermostatic with Diverter and Volume Control Valve Trim Product #: 17-20-T







### AVAILABLE FINISHES:

- Polished Chrome (17-16-T-PC) .
- Polished Nickel (17-16-T-PN) •
- Satin Nickel (17-16-T-SN ) .
- Bronze (17-16-T-BZ) •

Dual Control Thermostatic with Volume Control Valve Trim Product #: 17-19-T

- AVAILABLE FINISHES:
- Polished Chrome (17-20-T-PC)
- Polished Nickel (17-20-T-PN)
- Satin Nickel (17-20-T-SN )
- Bronze (17-20-T-BZ)

# Volume Control & Diverter Trim Product #: 17-17-T



11/16" 2 1/8"-2 5/8" 3/4 - 14NPT 8 11/16" 2 3/4 6 5/16"-6 1/2" 7 5/16" 2 3/4"-3 5/16" 4 1/8"



### AVAILABLE FINISHES:

- Polished Chrome (17-19-T-PC) •
- Polished Nickel (17-19-T-PN) •
- Satin Nickel (17-19-T-SN) .
- Bronze (17-19-T-BZ) •

This trim set requires valve:

This trim set requires valve:

TH-RGH

### TH1-RGH

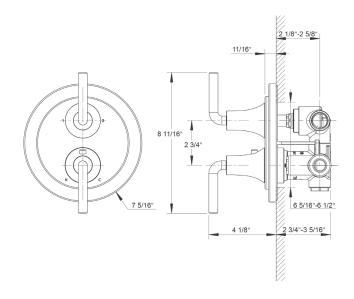
## • Polished Chrome (17-17-T-PC)

- Polished Nickel (17-17-T-PN)
- Satin Nickel (17-17-T-SN ) •

AVAILABLE FINISHES:

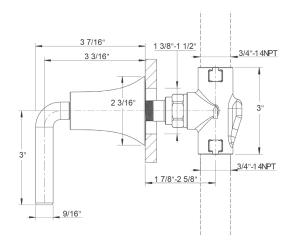
Bronze (17-17-T-BZ) •

46 - AMMARA DESIGNS



This trim set requires valve:

TH2-RGH



Product #: 17-14-T

Pressure Balance Tub and Shower Trim

# PRODUCT DESCRIPTION

-

2 9/16"

7/8" ŦE

2 3/16 7/16" -2 3/4"

7 5/8"

2 3/16

7 5/16"

7/8'-2 1/8

\_ 1/2"NPT

5 1/2"-5 7/8 

1/2"NPT

7/8"-1 7/8"

2 3/16"-3 3/16" (5-3/16" with extensions)

41/2"NPT

# SERIES 17

# Pressure Balance Shower Trim Product #: 17-15-T





AVAILABLE FINISHES:

This trim set requires valve: PBS-RGH

- Polished Chrome (17-15-T-PC)
- Polished Nickel (17-15-T-PN)
- Satin Nickel (17-15-T-SN )

# Pressure Balance Shower Trim Plate and Handle Product #: 17-15P-T

# • Bronze (17-15-T-BZ)





# AVAILABLE FINISHES:

- Polished Chrome (17-14P-T-PC) •
- Polished Nickel (17-14P-T-PN) •
- Satin Nickel (17-14P-T-SN) .
- Bronze (17-14P-T-BZ) •

This trim set requires valve:

- AVAILABLE FINISHES:
- Polished Chrome (17-15P-T-PC) Polished Nickel (17-15P-T-PN)
- •

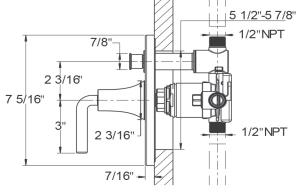
- Satin Nickel (17-15P-T-SN)
- Bronze (17-15P-T-BZ) •

# 48 - AMMARA DESIGNS

PBTS-RGH







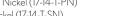
- Polished Chrome (17-14-T-PC)
- Polished Nickel (17-14-T-PN) •
- Satin Nickel (17-14-T-SN) •

AVAILABLE FINISHES:

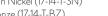
•

• Bronze (17-14-T-BZ)

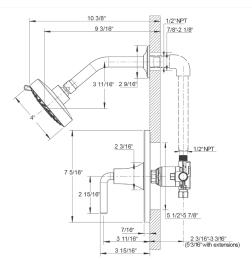
This trim set requires valve:

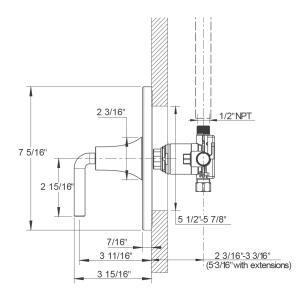






PBTS-RGH





This trim set requires valve:

Shower Head

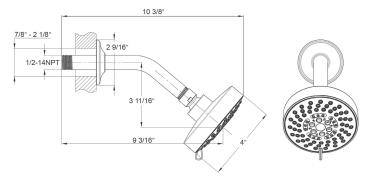
Product #: 17-21

# PRODUCT DESCRIPTION

# SERIES 17

# Single Supply Floor Tub Filler Product #: 17-05





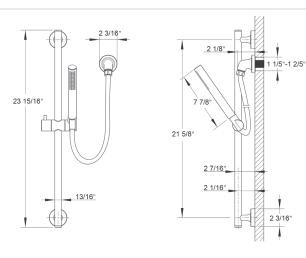


### AVAILABLE FINISHES:

- •
- Polished Chrome (17-21-PC) Polished Nickel (17-21-PN) •
- Satin Nickel (17-21-SN )
- Bronze (17-21-BZ)

# Slide Bar with Hand Shower Product #: 17-31





## AVAILABLE FINISHES:

- Polished Chrome (17-31-PC)
- Polished Nickel (17-31-PN)
- Satin Nickel (17-31-SN ) Bronze (17-31-BZ) •
- •

# Robe Hook

• Bronze (17-05-BZ)

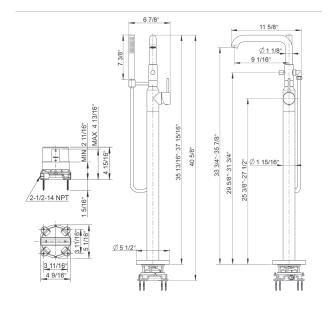
AVAILABLE FINISHES:

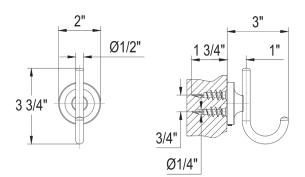
Polished Chrome (17-05-PC)
 Polished Nickel (17-05-PN)
 Satin Nickel (17-05-SN )

# Product #: 17-51



- Polished Chrome (17-51-PC)
- Polished Nickel (17-51-PN)
- Satin Nickel (17-51-SN)
  Bronze (17-51-BZ)





Product #: 17-58

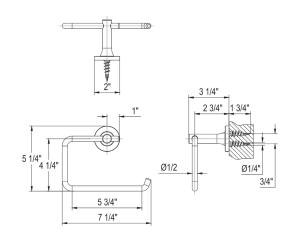
Paper Holder / Towel Ring

PRODUCT DESCRIPTION

# SERIES 17

24 in Towel Bar Product #: 17-66







### AVAILABLE FINISHES:

- Polished Chrome (17-58-PC) •
- Polished Nickel (17-58-PN) Satin Nickel (17-58-SN ) •
- •
- Bronze (17-58-BZ) .

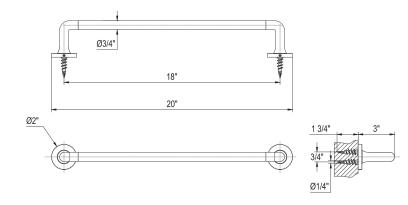
18in Towel Bar Product #: 17-65



- Polished Chrome (17-66-PC)
- Polished Nickel (17-66-PN)
  Satin Nickel (17-66-SN )
- Bronze (17-66-BZ) .

30 in Towel Bar Product #: 17-67



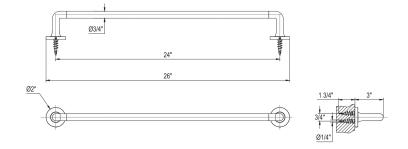





# AVAILABLE FINISHES:

- Polished Chrome (17-67-PC)
- Polished Nickel (11-67-PN)
- Satin Nickel (17-67-SN)
  Bronze (17-67-BZ)

- Polished Chrome (17-65-PC)
- Polished Nickel (17-65-PN)
- Satin Nickel (17-65-SN ) Bronze (17-65-BZ) •
- •







# **Our Commitment to Quality**

Crosswater Bathrooms and Ammara Designs Limited Warranty Information

The following are the terms and conditions of Crosswater Bathroom USA 's and Ammara Designs' ("Crosswater's") exclusive written warranty. No warranty by any person in addition to or different from those made in this limited warranty shall be binding on Crosswater.

**Limited Commercial Warranty** Crosswater products used commercially are warranted by Crosswater to be free from manufacturing defects for a period of one (1) year from the date of acquisition by original purchaser. THIS LIMITED WARRANTY IS SUBJECT TO THE "WARRANTY EXCLUSIONS AND DISCLAIMERS" SET FORTH BELOW.

**Limited Residential Warranty** Crosswater warrants that it will, at its election, repair, replace or make appropriate adjustment for any product that proves defective in materials and/or workmanship under normal residential installation, use and service within the warranty period for that product as stated in the "Residential Warranty Periods" set forth below. This limited warranty is limited to normal domestic use only and excludes damage resulting from reasonable wear and tear, misuse, abuse, neglect, or improper installation, maintenance and repair. This limited warranty is provided to the original purchaser only and is not transferable. Labor charges incurred by the purchaser to repair, replace, install or remove any product are not covered by this warranty. THIS LIMITED WARRANTY IS SUBJECT TO THE "WARRANTY EXCLUSIONS AND DISCLAIMERS" SET FORTH BELOW.

## **Residential Warranty Periods**

**Product** Bath Fixtures & Brassware Bath Accessories **Period** Limited Lifetime Warranty Limited Lifetime Warranty

To the maximum extent permitted by law, Crosswater makes no other warranty, express or implied. To the maximum extent permitted by law, Crosswater expressly disclaims the implied warranties of merchantability and of fitness for a particular purpose and all other obligations or liabilities on the part of Crosswater. Under no circumstances shall Crosswater's liability to buyer or any third party, whether in contract, in tort, under any warranty, in negligence or otherwise, exceed the purchase price paid for the product. In no event (including respect to any implied warranties that may not be waived or disclaimed as a matter of law) will Crosswater be liable for any economic, special, incidental, indirect or consequential damages, whether based on breach of warranty, breach of contract, negligence, strict liability, or any other legal theory or otherwise. Without limitation to the foregoing sentence, damages that Crosswater will not be responsible for include, but are not limited to: loss of profits, loss of savings or revenue; loss of use of the product or any associated equipment; cost of capital; cost of any substitute equipment, facilities, or services; downtime; claims of third parties, including customers; loss of goodwill, loss of business opportunities and/or damages on account of personal injury, physical harm or injury to property.

The maximum extent permitted by law, Crosswater is providing this limited warranty in lieu of all other warranties, expressed or implied. To the maximum extent permitted by law, any implied warranty, including the implied warranties of merchantability or fitness for a particular purpose, are limited in duration to the duration of this warranty, or the applicable limitations period set by your state, whichever is shorter.

Proof of purchase (original sales receipt) from the original purchaser must be made available to Crosswater for all warranty claims. This Limited Warranty applies only to products that are installed in the United States of America and Canada. Effective: July 2016

[1] Crosswater Bathrooms USA and Ammara Designs are trade names of Bathroom Brands US, LLC, which is solely responsible for this warranty.





# 508-381-0433

393 Fortune Blvd. | Milford, MA 01757 Info@AmmaraDesigns.com www.ammaradesigns.com